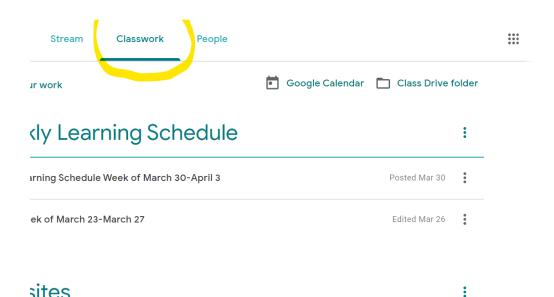
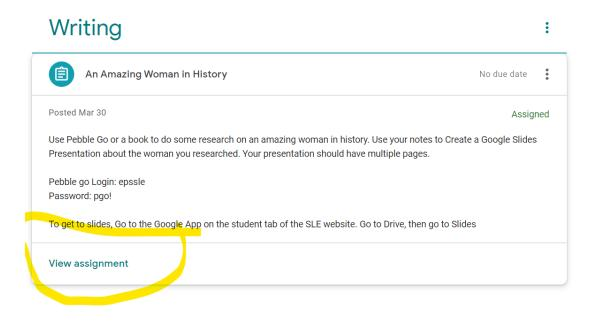
To turn in Assignments on Google Classroom:

1. Once you are on Google Classroom go to the Classwork Tab:



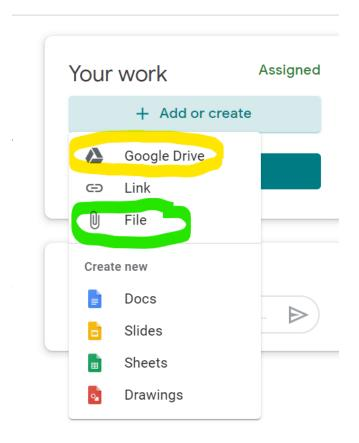
2. Find your assignment and click on the view assignment tab



3. In the right corner of the screen find the + Add or Create button. If you choose the "Mark as done" button, teachers cannot see student work to give feedback.

An Amazing Woman in History	Your work Assigned
Amy Rounds Mar 30	+ Add or create
Ise Pebble Go or a book to do some research on an amazing woman in history. Use your notes to Create a Google Slides Presentation about the woman you researched. Your presentation should have multiple pages.	Mark as done
vebble go Login: epssle vassword: pgo!	
o get to slides, Go to the Google App on the student tab of the SLE website. Go to Drive, then go to Slides	Private comments
Class comments	Add private comment >

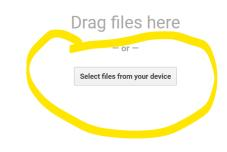
4. Choose file or Google Drive : (Your file needs to be saved onto your computer or be in your Google Drive)



5. Click here:

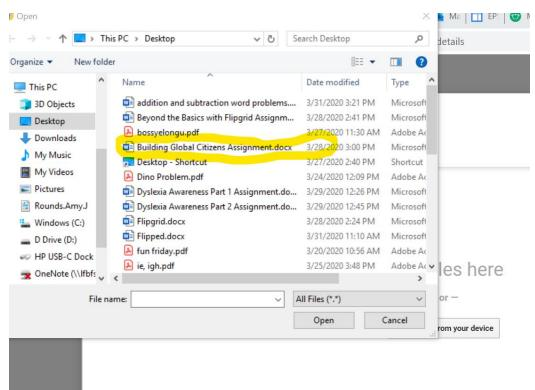
## Insert files using Google Drive

Recent Upload My Drive Starred



Upload Cancel

## 6. Choose the file you want to attach and click open



7. Make sure you see your file you wanted attached and click "Upload"

Insert files using Google Drive

	Recent	Upload	My Drive	Starred
	Building Glo	obal Citizens As	signment.docx	55.44K
	Add more files	1		
(	Upload	Cancel		

8. You should see your file on the Google Classroom page. Click the green "Turn In" button to submit.

Your work	Assigned	
Building Global Word	I Ci X	
+ Add or crea	ate	File Name
Turn in		
Private comments	nent Þ	
	nent D	

•